

Presence detectors - talis II P 360-10-2 HF Item 18.06.0023.1



PRODUCT DESCRIPTION

This presence detector can be said to see through walls. It features high-frequency technology at 5.8 GHz and utilises the Doppler radar effect. Thanks to its high sensitivity, it can detect even minute hand movements. Also, unlike the PIR presence detectors, it does not suffer from blind spots in its surveillance area: both radially and tangentially, and irrespective of the axis of motion, its range is huge. Its capacity to see through glass, brick or wood allows for concealed installation. If there are certain areas you wish to exclude from detection, the detector can be set up accordingly. The high-frequency presence detector is unaffected by temperature and operate reliably even in unfavourable climates. The dual-channel version lets you connect an additional consumer besides a light. This presence detector offers a high energy efficiency through regular light balancing and offline function when there is sufficient daylight.

APPLICATIONS

- ► Air Conditioning
- ► Building Entrances and Corridors
- ► Classroom
- Copy Room
- Garage
- ► Heating
- ► Hotel Rooms
- ► HVAC Control Circuits
- ► Indoor Lighting
- ► Light Control and Ventilation
- Residential
- Stairwells
- ► Storage Rooms
- ► Toilets
- ► Ventilation
- ► Work and Meeting Spaces

TECHNICAL DATA

General	
Model Number	18.06.0023.1
Description	talis II P 360-10-2 HF
EAN Code	4010940046040
Scope of application	Inside/Outside

Control Specifications	
Sensor Type	High Frequency (HF)
Light level	approx. 10 Lux - infinite Lux; Lux Memory

Mechanical Specifications		
Mounting Options	Surface Mounting (with accessories only); False Ceilling	
Dimensions		
Product Height (mm)	80	
Product Width (mm)	80	
Product Depth (mm)	70	

Material Specifications		
Color	White (similar to RAL 9016)	
Product Weight (kg)	0.165	

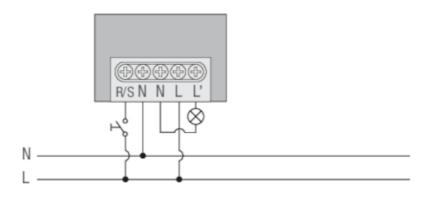


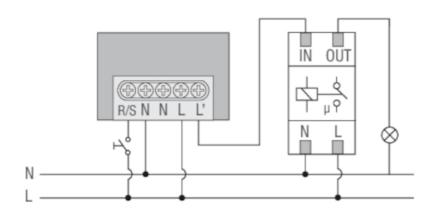
Communication Method	
Wired	2-Wire
Electrical Specifications	
Supply Voltage	AC 230 V ± 10% 50-60 Hz
Load incandescent bulb	max. 2000 W
Load halogen lamp	1000 W (AC); max. 900 W (LV) electronic
Load compact fluorescent lamp	max. 100 μF (non-compensated)
Load LED lamp	max. 400 W
Load energy-saving bulbs	400 W; incl. CFL and PL lamp
Power consumption (Standby)	<1 VA
Parallel switching	Max 6 Sensors
Benefits	
Channels	2
Display and Format	
Angle of detection	360°
Range small movements	Ø 4 m
Range walking towards	Ø 10 m
Range walking across	Ø 10 m
Installation height	2,5 m
Time setting (1CH)	approx. 5 sec 30 min
Time setting (2CH)	approx. 10 sec 60 min.
Operating Specifications	
Operating mode	Impulse function; Test Mode; Learning Function
Environmental Specifications	2000 5000
Temperature (operation)	-20°C50°C
Standards and Certifications	
Approval mark	CE
Protection class	II, According to Corresponding Mounting
Protection type	IP54
	EN 55015; EN 60669-1; EN 61000-3-3; EN 61547; 2006/95/CE (LVD); EN 60660-2-1;
Standards and Guidelines	2004/108/CE (EMV); EN 61000-3-2

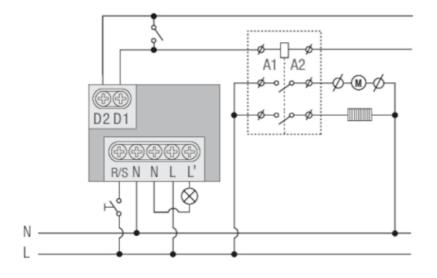


ANNEX

CIRCUIT DIAGRAMS

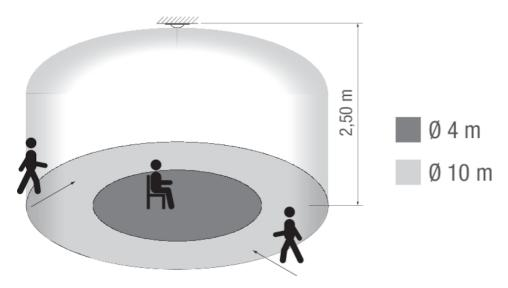






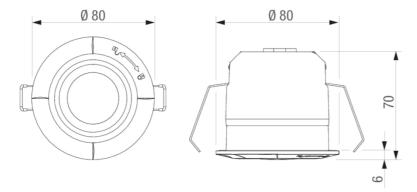


RANGE DIAGRAMS





DIMENSIONAL DRAWINGS





ACCESSORIES



07.10.0003.1 talis II SM BOX 10